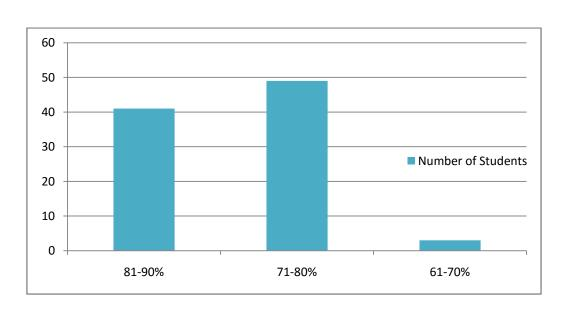


## **Gitarattan Institute of Advanced Studies & Training**

## CONSOLIDATED RESULT SUMMARY

#### **B.Ed 2018-2020**

	1 <sup>st</sup> Position	YashikaGarg -87.92%	
Highest Percentage	2 <sup>nd</sup> Position	ShaluGoel - 87%	
	3 <sup>rd</sup> Position	PurnimaNegi - 86.85%	
Lowest percentage		66.74%	
Above 80%		41 Students	
Above 70%		49 Students	
Above 60%		03Students	
Result Awaited Final		01 Student	



# **Position Holder of Each Semester**

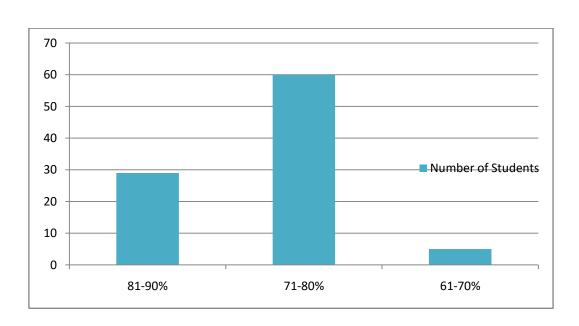
## **IV Semester**

		<u>IV Schiester</u>		
I	02012802118	IshuRanghi	624/700	89.14%
II	05812820118	ShaluGoel	615/700	87.85%
III	07112802118	YashikaGarg	610/700	87.14%
		III Semester		
Ι	41412802118	Aakansha Gupta	386/400	96.5%
II	02012802118	IshuRanghi	382/400	95.5%
III	00112802118	AashiSahrma	380/700	95%
		II Semester		
I	04112802118	PurnimaNegi	611/700	87.28%
II	07112802118	YashikaGarg	605/700	86.42%
III	05812802118	ShaluGoel	599/700	85.57%
<u>I Semester</u>				
I	00112802118	AashiSahrma	798/900	88.66%
II	06112802118	ShrutiPrasher	794/900	88.22%
III	07112802118	YashikaGarg	783/900	87%

#### **RESULT SUMMARY SEMESTER -IV**

## **B.Ed 2018-2020**

	1 <sup>st</sup> Position	IshuRanghi– 89.14%	
Highest Percentage	2 <sup>nd</sup> Position	ShaluGoel – 87.85%	
	3 <sup>rd</sup> Position	YashikaGarg – 87.14%	
Lowest percentage		64.28%	
Above 80%		29 Students	
Above 70%	60 Students		
Above 60%		05 Students	



## **2018-20**

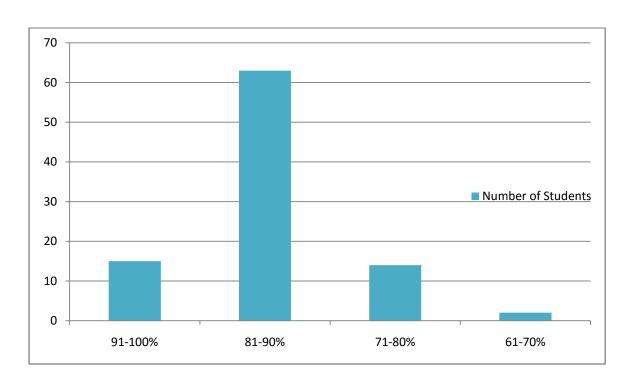
## **B.Ed Semester-IV**

<b>Subject Code</b>	Subject	Name Of The Student	<b>Highest Marks</b>
B.Ed 210	Gender, School & Society	IshuRanghi	92
<b>B.Ed</b> 212	Knowledge & Curriculum	Sonakshi	92
B.Ed 214	Guidance & Counselling	YashikaGarg	92
<b>B.Ed</b> 216	Environmental Education	Tanya Gupta	95
B.Ed 218	Creating an Inclusive School	PurnimaNegi	90
<b>B.Ed</b> 222	Health & Physical Education	Manisha	94
B.Ed 232	Life Skills Education	IshuRanghi	95
B.Ed 252	Reflection on School Experience	YashikaGarg	96

#### **RESULT SUMMARY SEMESTER -III**

#### **B.Ed 2018-2020**

	1 <sup>st</sup> Position	Aakansha Gupta -96.5%
<b>Highest Percentage</b>	2 <sup>nd</sup> Position	IshuRanghi– 95.5%
	3 <sup>rd</sup> Position	AashiSahrma - 95%
Lowest percentage	Ritu Kishore-64.5%	5%
Above 90%	15 Students	
Above 80%	63Students	
Above 70%	14 Students	
Above 60%	02	



## **2018-20**

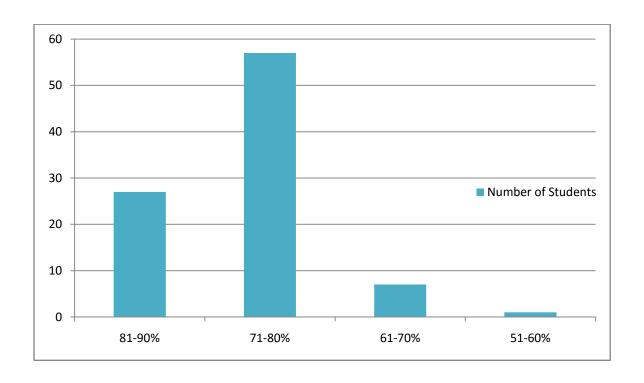
#### **B.EdSemester-III**

Subject Code	Subject	Name Of The Student	<b>Highest Marks</b>
B.Ed 251	Internship Part-1	IshuRanghi	97
B.Ed 253	<b>Internship Part-1</b>	Aakansha Gupta	96
B.Ed 255	Internship Part-II	Aashi Sharma IshuRanghi PurnimaNegi Riya Bhatia YashikaGarg Aakansha Gupta	97 97 97 97 97 97
B.Ed 257	Internship Part-II	Aashi Sharma NehaGarg PurnimaNegi YashikaGarg Aakansha Gupta	97 97 97 97 97

## **RESULT SUMMARY SEMESTER -II**

## **B.Ed 2018-2020**

	1 <sup>st</sup> Position	PurnimaNegi– 87.28%
Highest Percentage	2 <sup>nd</sup> Position	YashikaGarg– 86.42%
	3 <sup>rd</sup> Position	ShaluGoel – 85.57%
Lowest percentage	N	Auskan Malik-58.71%
Above 80%		27 Students
Above 70%		57Students
Above 60%		07 Students
Above 50%		01 Student
Absent		02 Students



## **2018-20**

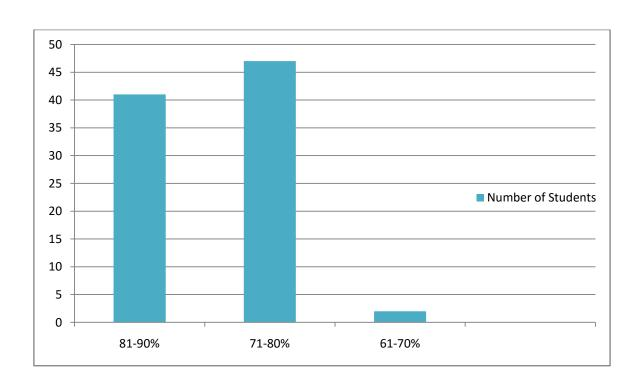
#### **B.EdSemester-II**

Subject Code	Subject	Name Of The Student	Highest Marks
B.Ed 102	Learning & Teaching	PurnimaNegi	89
<b>B.Ed</b> 104	Historical & Sociological Foundation of Education	Mahima Singh Saini	94
B.Ed 106	Assessment of Learning	YashikaGarg Mahima Singh Saini	91 91
B.Ed 116	Teaching of Hindi	Meena	81
B.Ed 120	Teaching of English	NidhiRekheja	86
<b>B.Ed</b> 126	<b>Teaching of Mathematics</b>	Aakansha Gupta	93
B.Ed 128	<b>Teaching of Social Science</b>	Aashi Sharma ShrutiParasher	88 88
<b>B.Ed</b> 132	Teaching of Accountancy	CheshtaArora	88
B.Ed 134	Teaching of Business Studies	CheshtaArora Sarita	84 84
B.Ed 138	Teaching of Economics	YashikaGarg	87
<b>B.Ed</b> 142	Teaching of History	Navita Gupta	80
<b>B.Ed</b> 144	Teaching of Integrated Science	Manisha	89
<b>B.Ed</b> 148	Teaching of Chemistry	PurnimaNegi	91
B.Ed 150	Teaching of Biology	Ria Bhatia	79
B.Ed 152	Reading & Reflecting on Texts	PurnimaNegi	93
B.Ed 154	PSE (Preliminary School Engagement	NidhiRekheja	94

## **RESULT SUMMARY SEMESTER -I**

## **B.Ed2018-2020**

	1 <sup>st</sup> Position	Aashi Sharma – 88.66%
Highest Percentage	2 <sup>nd</sup> Position	ShrutiPrasher – 88.22%
	3 <sup>rd</sup> Position	YashikaGarg – 87%
Lowest percentage		Kirtika -68%
Above 80%		41 Students
Above 70%		47 Students
Above 60%		04 Students
Absent		02 Students



## $\underline{B.Ed2018\text{-}20}$

#### **Semester-1**

Subject Code	Subject	Name Of The Student	Highest Marks
		Aashi Sharma	88
B.Ed 101	Childhood & Growing Up	PurnimaNegi	88
	•	ShrutiParasher	88
B.Ed 103	Philosophical Foundation of Education	Manisha	94
B.Ed 105	Language Across Curriculum	PurnimaNegi	92
	<b>Understanding The</b>	Aashi Sharma	90
<b>B.Ed</b> 107	Discipline & Subject	AasthaChauhan	90
B.Ed 109	Critical Understanding of ICT	EktaGarg	91
	School Organisation &	Neha Singh	89
<b>B.Ed</b> 111	School Organisation &	ShaluGoel	89
	Management	YashikaGarg	89
B.Ed 155	Understanding theSelf	Aashi Sharma	98
		ShrutiParasher	96
<b>B.Ed</b> 157	Drama & Art in Education	Vandana Gupta	96
		NidhiRekheja	96
B.Ed 159	PSE (Preliminary School Engagement )	Aashi Sharma	96